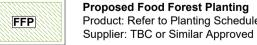
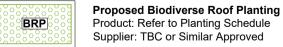


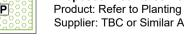
Existing Tree Refer to Arboricultural Survey and A/B C Topographical Survey. (Category A&B/ Category C)



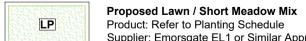
Product: Refer to Planting Schedule Supplier: TBC or Similar Approved

Supplier: TBC or Similar Approved



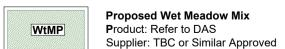


Product: Refer to Planting Schedule Supplier: TBC or Similar Approved



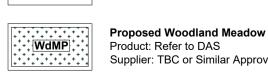
Supplier: Emorsgate EL1 or Similar Approved Proposed Dry Swale Planting SwP

Product: Refer to Planting Schedule Supplier: TBC or Similar Approved

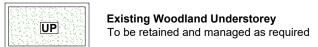




Climbers VARO CL NO Product: Refer to DAS Supplier: TBC or Similar Approved



Product: Refer to DAS Supplier: TBC or Similar Approved



Sedum on roof of bike shed

